# Graduate Next Destination Report Class of 2022



# **Graduate Education at Lehigh**

Lehigh offers a wide array of both masters and doctoral programs that are housed in our five colleges—**College of Arts and Sciences, College of Business, College of Education, College of Health, and P.C. Rossin College of Engineering and Applied Science**. Our graduate programs are nationally recognized, research-based, and prepare the next generation of scholars and professionals as experts and impactful leaders in a wide range of fields. Our research institutes, centers and clinics foster abundant cross-disciplinary research and professional development opportunities for graduate students.

Lehigh is committed to preparing our graduate students for successful careers in a variety of fields. The Center for Career & Professional Development hosts a multitude of professional development events to connect graduate students with the resources they need to land their dream careers.

The Graduate Education & Life Office enhances the academic, personal and professional advancement of our graduate students by providing a range of programs, activities, events and workshops, and a community designed to support their well-being and development.

#### grad.lehigh.edu < Graduate Education & Life Office

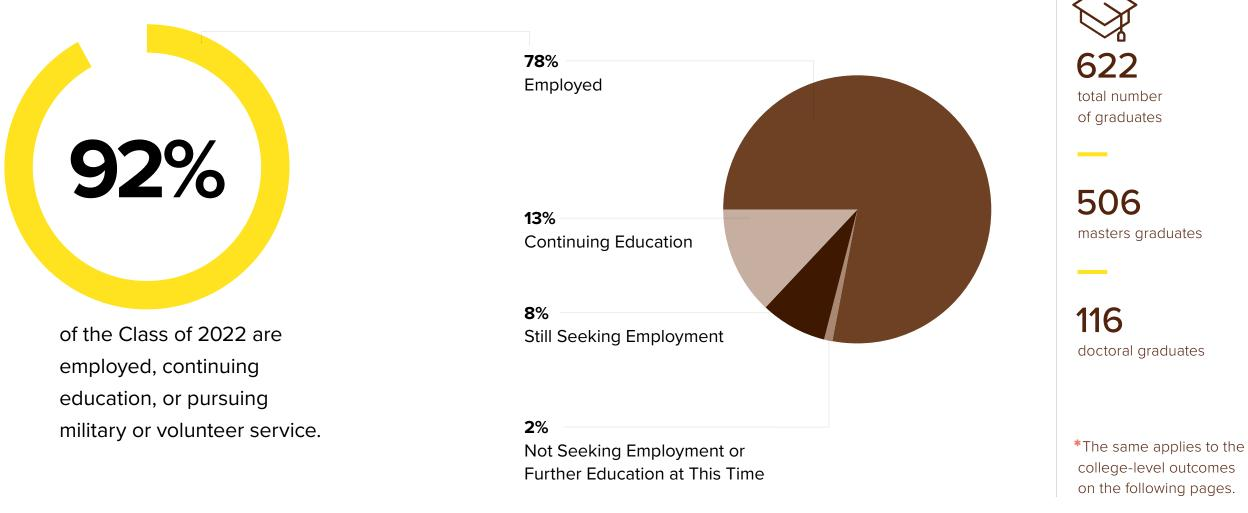
**careercenter.lehigh.edu** < Center for Career & Professional Development





# Graduate Outcomes Summary: Class of 2022

Of the total graduate degree recipients, verifiable data was obtained for 92%. Outcome data were collected through December 31, 2022, and include students who received graduate degrees between July 1, 2021, and June 30, 2022. The proportions in this report may not sum to 100 due to loss of precision when rounding to whole percentages.\*



\$87K

starting salary

average

# **College of Arts and Sciences**

### **Masters Outcomes**

are employed, continuing education, or pursuing military or volunteer service. 55% Employed

29% Continuing Education

**16%** Still Seeking Employment

\$66K average starting salary

Scan the QR code below or visit cas.lehigh.edu/ content/graduateprograms to learn more.

#### **Top Industries**

84%

15%	Consulting	
15%	Technology	
12%	Education: K – 12	_
12%	Government	
12%	Healthcare	

#### 36% Other

Includes: Nonprofit, Education: Higher Ed, Energy, Media/Entertainment, Real Estate

#### **Top Employers**

Lehigh University

Northwestern University

**Olympus America** 

Mathnasium

Biogen

U.S. Army Corps of Engineers

Community Action Lehigh Valley

**Environmental Protection Agency** 

Scan for this college's graduate programs ▼



# **College of Arts and Sciences**

### **Doctoral Outcomes**

are employed, continuing education, or pursuing military or volunteer service. 79% Employed

- **3%** Continuing Education –
- **12%** Still Seeking Employment
- **6%** Not Seeking Employment or Further Education



Scan the QR code below or visit **cas. lehigh.edu/content/** graduate-programs to learn more.

#### **Top Industries**

88%

<b>57</b> %	Education: Higher Ed	
4.40/	<b>—</b>	
14%	Technology	
10%	Healthcare	
5%	Education: K – 12	
5%	Financial Services	
	Other es: Government, Nonprofit	

### **Top Employers**

Lehigh University

Johns Hopkins University

NASA

University of Pennsylvania

**Cornell University** 

Wells Fargo

Immunome

Geisinger Medical Center

Scan for this college's doctoral programs ▼



# **College of Business**

### **Masters Outcomes**

95% are employed, continuing education, or pursuing military or volunteer service.

### **Top Industries**

22%	Financial Services	 
22%	Manufacturing	
15%	Healthcare	
13%	Consulting	
<b>8</b> %	Energy	
20%	Other	_
Includ	es: Technology, Consumer Packaged	
Goods	s, Retail, Real Estate, Transportation &	
Logist	ics Services	

88% Employed

- 6% Continuing Education -
- 5% Still Seeking Employment
- 2% Not Seeking Employment or Further Education

\$107K average starting salary

Scan the QR code below or visit **business.lehigh.edu/** graduate to learn more.

### **Top Employers**

Deloitte

Ernst & Young

Lutron

Merck

Accenture

Amazon

B. Braun

Vanguard

### Scan for this college's graduate programs ▼



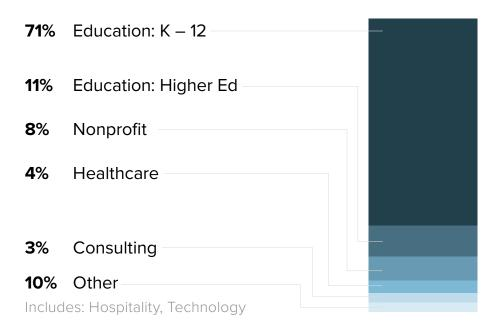
# **College of Education**

### **Masters Outcomes**

are employed, continuing education, or pursuing military or volunteer service.

### **Top Industries**

93%



- 74% Employed
  16% Continuing Education
  7% Still Seeking Employment
- **3%** Not Seeking Employment or Further Education

### **Top Employers**

Lehigh University

Bethlehem Area School District

Carbon Lehigh Intermediate Unit

Southern Lehigh School District

Valley Youth House

Sevita

Muhlenberg College

American School Foundation of Monterrey



Scan the QR code below or visit ed.lehigh.edu/ academics/degrees/ masters-degrees to learn more.

Scan for this college's graduate programs ▼



# **College of Education**

### **Doctoral Outcomes**

are employed, continuing education, or pursuing military or volunteer service. 95% Employed

5% Still Seeking Employment

### **Top Industries**

95%

50%	Education: K – 12	_
20%	Education: Higher Ed	-
20%	Healthcare	-
5%	Nonprofit	
5%	Other	

### **Top Employers**

Bethlehem Area School DistrictLehigh UniversityVA Boston Healthcare SystemChildren's Hospital of PhiladelphiaLurie Center for Autism at Massachusetts General HospitalColonial Intermediate Unit 20New York UniversityKutztown University



Scan the QR code below or visit ed.lehigh.edu/ academics/degrees/ doctoral-degrees to learn more.

Scan for this college's doctoral programs ▼



# P.C. Rossin College of Engineering and Applied Science

### **Masters Outcomes**

are employed, continuing education, or pursuing military or volunteer service.

#### 74% Employed

- 18% Continuing Education
- 8% Still Seeking Employment
- **1%** Not Seeking Employment or Further Education



Scan the QR code below, or visit engineering.lehigh. edu/academics/ graduate/masters to learn more.

#### **Top Industries**

92%

31%	Technology	_
<b>19</b> %	Manufacturing	
14%	Consulting	
<b>12</b> %	Healthcare	
<b>8</b> %	Energy	
16%	Other	
Consu	es: Financial Services, Hospitality, Imer Packaged Goods, Transportation & Ics Services	

### **Top Employers**

#### Amazon

Lehigh University

Lockheed Martin

Nestlé Health Science

Structural Services, Inc.

Teleflex

Apple

Mayo Clinic





# P.C. Rossin College of Engineering and Applied Science

### **Doctoral Outcomes**

are employed, continuing education, or pursuing military or volunteer service. 89% Employed

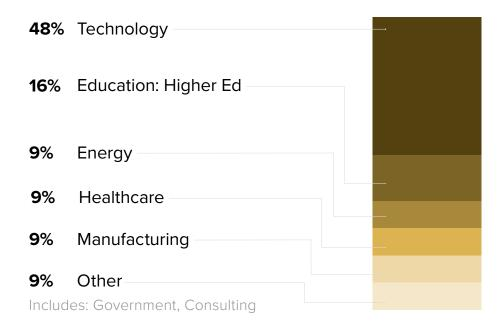
- **2%** Continuing Education
- 9% Still Seeking Employment

\$104K average starting salary

Scan the QR code below or visit engineering.lehigh. edu/academics/ graduate/phd to learn more.

#### **Top Industries**

91%



### **Top Employers**

Amazon

**Cornell University** 

Lehigh University

Meta

Pacific Northwest National Laboratory

Google

Genentech

Princeton University

Scan for this college's doctoral programs ▼



# **Intercollegiate Programs**

### **Masters in Financial Engineering**

of respondents from this program are employed.

### **Top Industries**

100%

<b>50</b> %	Financial Services	_	
		_	
17%	Consulting	_	
17%	Healthcare	-	
<b>17</b> %	Technology		

#### **Top Employers**

Ernst & Young

Millennium Management

Mortgage Industry Advisory Corporation

**SMBX** Securities

**Swish Analytics** 

Thermo Fisher Scientific



Visit **business.lehigh.** edu/academics/ graduate/mastersprograms/msfinancial-engineering to learn more about Financial Engineeering at

Lehigh University.

Visit **lehigh.** edu/academics/ interdisciplinarystudies to learn more about the other intercollegiate interdisciplinary graduate programs offered at Lehigh University.

# **Pursuing Further Education at the Following Universities:**

Brandeis University

**DeSales University** 

**Drexel University** 

Drexel University College of Medicine

The George Washington University

Howard University College of Medicine

Johns Hopkins University

Lehigh University

McMaster University

**Princeton University** 

**Rutgers University** 

South China University of Technology

University of Houston

University of North Texas

University of Notre Dame

University of Tennessee, Knoxville

The University of Texas at Austin

University of Utah

Wake Forest University

Washington and Lee University

For any questions related to graduate next destination data collection and reporting, please contact:

Office of Institutional Research and Strategic Analytics

27 Memorial Drive W. 308 Alumni Memorial Bldg. Bethlehem, PA 18015

610-758-5890

oir@lehigh.edu

oirsa.lehigh.edu

